

Castelli Marble

Crystal White


Crystal White is a distinct white marble; the large crystal grains add a natural sparkle and depth to the stone.

The stone offers the possibility for custom sizes, finishes, and fabrication. Stocked in a polished finish.





2" Hexagon Mosaic 0.9 sf / sh



2" x 4" Brick Mosaic



Herringbone Mosaic 0.91 sf / sh







12" x 12" x 3/8"



6" x 12" x 3/8



3" x 12" x 3/8"

3" x 6" x 3/8



5" x 5" x 3/8" Hexagon

Custom Tile Finishes: Honed, Brushed, Tumbled, Chiseled

Applications

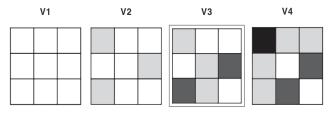
Interior	Interior	Shower	Shower	Exterior	Pool /	Fireplace	Commer-	Freeze /
Floor	Wall	Wall	Floor		Fountain	Surround	cial	Thaw
Υ	Υ	Υ	4"x4" & mosaics	N	Z	Υ	Light	N

*Standard thickness is 3/8". All dimensions are nominal. Sizes may vary. Products are natural and hand made.

Installation & Maintenance

Grout	Thinset	Installation Instructions	Dry Layout	Cleaner	
Un-sanded	White	TCNA Handbook	Yes	PH neutral	

Variations



Indicated is the range of the stone. The higher the number the more variation the tile may exhibit.

Installation & Maintenance Guidelines

- Work with a professional natural stone installer. Consult setting material manufacturers such as Bostick, Mapei & Laticrete on suitability of products.
- Industry standard suggest ordering at least 15% overage due to breakage, tile cuts, and future repairs.
- Veins, natural voids, fissures, variations in color, shade, texture & size are normal in natural stone.
- It is recommended to dry lay all tiles prior to install to achieve the color and pattern desired.
- Sealing natural stone is recommeded before and after grouting, for an easier clean up.
- Sealing your tile regularly helps prevent staining.
- Industry standard deems installation as acceptance of material.