
Castelli Marble

Nero St. Gabriel

Nero St. Gabriel has everything you need for unique flooring in a statement design. More than just a black marble tile, each Nero St. Gabriel piece displays a stunning, one of a kind fusion of deep black and bright white veining. Each dramatic black stone tile works together to craft a modern tile floor that has both a contemporary feel and a classic look. The stone offers the possibility for custom sizes, finishes, and fabrication.

Stocked in polished.





2" Hexagon Mosaic 0.9sf / sh



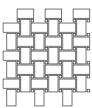
Mini Herringbone Mosaic-1sf / sh



2" x 4" Brick Mosaic



Herringbone Mosaic 0.91 sf / sh



Basketweave Mosaic 1.35 sf / sh







12" x 12" x 3/8"









 $3'' \times 6'' \times 3/8''$



5" x 5" x 3/8" Hexagon

Custom Tile Finishes: Honed, Brushed, Tumbled, Chiseled

Applications

Interior	Interior	Shower	Shower	Exterior	Pool /	Fireplace	Commer-	Freeze /
Floor	Wall	Wall	Floor		Fountain	Surround	cial	Thaw
Υ	Υ	Υ	4"x4" & mosaics	Z	Z	Υ	Light	Z

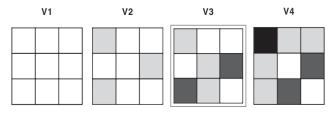
*Standard thickness is 3/8". All dimensions are nominal. Sizes may vary. Products are natural and hand made.

Resin backing is sometimes applied to natural stone to reinforce it during processing, shipping, and installation

Installation & Maintenance

Grout	Thinset	Installation Instructions	Dry Layout	Cleaner
Un-sanded	White	TCNA Handbook	Yes	PH neutral

Variations



Indicated is the range of the stone. The higher the number the more variation the tile may exhibit.

Installation & Maintenance Guidelines

- Work with a professional natural stone installer. Consult setting material manufacturers such as Bostick, Mapei & Laticrete on suitability of products.
- Industry standard suggest ordering at least 15% overage due to breakage, tile cuts, and future repairs.
- Veins, natural voids, fissures, variations in color, shade, texture & size are normal in natural stone.
- It is recommended to dry lay all tiles prior to install to achieve the color and pattern desired.
- Sealing natural stone is recommeded before and after grouting, for an easier clean up.
- Sealing your tile regularly helps prevent staining.
- Industry standard deems installation as acceptance of material.